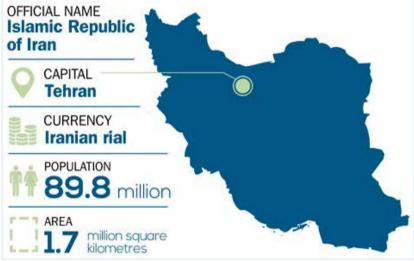
## Iran's economic standing, major projects



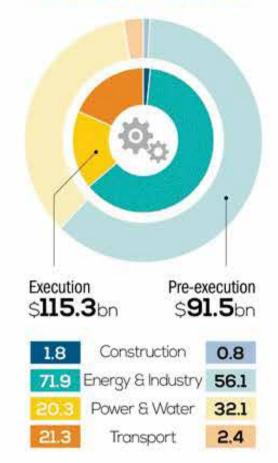




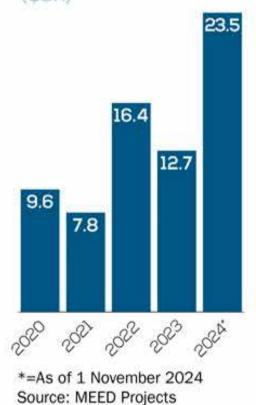
<b>KEY ECONOMIC INDICATOR</b>	S				
	2021	2022	2023	2024	2025
Real GDP growth (% change)	4.7	3.8	5.0	3.7	3.1
Nominal GDP (\$bn)	289.3	376.3	372.8	434.2	463.7
Inflation, average consumer prices (%)	40.2	45.8	40.7	31.7	29.5
Current account balance (% of GDP)	3.9	3.8	2.8	2.9	3.0
Fiscal balance (% of GDP)	-3.2	-2.8	-2.8	-3.1	-3.4
Government debt (% of GDP)	42.4	36.9	34.0	34.6	34.9
Source: IMF (October 2024)					

SHANA

## **ACTIVE PROJECTS**



## CONTRACT AWARDS



TOP 10 PROJECTS PAST STUDY

5

2,500 Feed 2,500 Feed c 2,500 Feed	2025 2028 2025 2028
ADDRESS AND ADDRESS ADD	2025 2028
c 2,500 Feed	
	2024 2026
C 1,180 Feed	2025 2028
700 Feed	2026 2028
500 Design	2025 2027
) 471 Design	2025 2027
350 Main bid	dding 2025 2027
250 Bid evalu	uation 2024 2027
100 Design	2025 2027
	250 Bid evalu

& Urban Development; SPC=Shiraz Petrochemical Company; STPC=Shahid Tondgovian Petrochemical Company | Source: MEED Projects